LAKEHEAD Police Services Board



October, November, December 2020 Report

"Working with Our Communities"

CONFIDENTIAL

Parts of this report and the information contained therein, is being provided in confidence and shall not be disclosed to any person without the express written consent of the Commissioner of the Ontario Provincial Police or designate and the Chairperson of the Lakehead Police Services Board.

Prepared by P/C GARY WOJCIECHOWSKI Period of 01 Apr –30 Jun 2020

.



Lakehead Police Services Board Report

PART A

Period: 01October – 31December 2020

Detachment Commander

A/Inspector Carl Pettigrew

Thunder Bay OPP - Operations

Matters of Interest

- On the 1st of October, 2020 at approximately 13:28 p.m., police dispatched to a residence in Neebing Municipality to conduct a PHAC (Public Health Agency of Canada) – Covid compliance check. Resident was complying with mandatory quarantine.
- 2) On the 5th of October, 2020, police were dispatched to a missing child in Conmee Township. ERT (Emergency Response Team), PLT (Provincial Liaison Team) and drone services utilized. Youth located and returned to family.
- 3) On the 15th of October, 2020 at 0914 hours, police were dispatched to an O'Connor Township residence to conduct a well-being check on an elderly male who suffered a stroke. Male was found to be in good spirits.
- 4) On the 13th day of December, 2020 at 09:15 a.m., police attended Whitefish Valley School in the township of Gillies and conducted a Lockdown Drill with students and teachers.



Lakehead Police Services Board Report

	Total Calls for Service:	2019	2020
Calls	October:	42	46
for Service	November:	45	47
	December:	42	48
		vincial Police or Service Sun BING	nmary

- 11 Record checks for Neebing residents
- 1 theft incidents; one theft of solar system, unknown suspects
- 1 neighbour disputes call
- 1 suspicious Person call; unfounded
- 1 suspicious vehicle call; located company trimming ditches
- 8 police Assistance calls; 2 calls with CBSA (Border), 1 call with TBPS (Thunder Bay Police Service), 5 calls with public
- 1 Ambulance assistance call
- 2 911 call/hang up calls; one accidental, one unfounded
- 1 animal complaint; injured bear
- 5 motor vehicle collisions, 1 vehicle vs bear, 1 tractor vs vehicle, 3 lost control due to snow and ice conditions
- 1 family dispute call; support services engaged
- 3 assist Other police agency; 2 calls with TBPS and 1 call with RCMP for Next of Kin notification
- 1 missing person call; elderly female located
- 4 alarm calls; 3 at Pigeon River Tourist building and 1 residence
- 1 domestic dispute call; female charged and released
- 2 property related calls; both related to matrimonial homes
- 1 mischief call; damage to property
- 1 attempt/threat of suicide; male subject brought to hospital
- 2 noise complaint calls; neighbour running loud generators and neighbor yelling
- 4 Prevent breach of Peace; police attended to keep the peace



Lakehead Police Services Board Report

- 4 R.I.D.E. incidents; one at Hwy 595 & Hwy 597, one at Hwy. 61 & Farm, one Hwy. 61 & 608, one at Cloud Lake Rd
- 3 police information calls; release conditions for charged person and property found by owner; Covid-19 and Provincial Regulations
- 2 Trespass to Property call; 2 calls of trees cut down and 1 unfounded
- 1 PHAC call; police attended to conduct a Covid-19 check on resident isolating
- 1 harassment call; person warned for trespassing and social media posts
- 1 Property check; property secure
- 1 Fraud call; \$2000 e-transfer made
- 1 Compliance check; police found male compliant
- 1 Bail Violations call; female charged for violating conditions
- 1 Phone incident call; business receiving negative phone calls

O'CONNOR

- 2 Record checks for O'Connor residents
- 2 Sexual assault calls involving children; investigated and CAS notified
- 2 Motor vehicle collisions; 1 deer collision and 1 weather related
- 3 Domestic Dispute calls: Non-criminal code
- 1 Police assistance call; animal incident handled by by-law officer
- 1 Animal complaint call; injured deer removed on Blaikie Road
- 1 Person well-being call; check on male who had a stroke all good
- 1 Fraud call; caller referred to Anti-fraud center
- 1 Fire call; police and fire responded to barn fire poultry loss
- 1 Assist other police agency call; assist TBPS with Domestic incident
- 3 Traffic Enforcement calls; 2 focused patrols on Cronk Road and 1 focused patrol at Loghrin & Hwy. 590 both for speeding complaints
- 1 Police information call; social media investigation
- 1 Noise complaint call; loud music from neighbour neighbour warned
- 1 Impaired/over 80 call; one male charged
- 2 R.I.D.E. incidents; Loghrin Road and Hwy. 595
- 1 Ambulance assist call; female overdose, taken to hospital

CONMEE

- 6 Record checks for Conmee residents
- 1 Police Information; charged person released on conditions



Lakehead Police Services Board Report

- 1 Ambulance assistance call; female had a seizure, caller took her to hospital
- 1 Missing person call; 4 year old child located
- 2 Traffic complaint call; driver warned for impeding traffic and unknown tractor trailer unit failed to stop for flashing school bus lights
- 2 Police assistance calls; resident called police for suspicious activity at their house; intoxicated female missing her dog
- 1 Well-being check; female checked, assisted in returning caller's property
- 1 Animal complaint; injured deer dispatched
- 1 Compliance check call; accused male checked and found to be compliant
- 1 Traffic Enforcement call; driver and passenger charged with failing to wear helmets on ATV
- 1 Neighbour dispute call; dispute over property lines
- 3 Family dispute calls; mother and son arguing incident, father fighting with son transported to hospital and mother-in-law refusing to leave residence
- 1 R.I.D.E. incident at Ilkka Drive and Hwy 11/17 Kakabeka (3-day suspension, PON for Cannabis Possession
- 1 Alarm call to residence
- 1 Assist Other Police Agency call; assist TBPS with address check for suicidal female
- 1 Motor vehicle collision call; weather related

•

GILLIES

- 1 Record check for Gillies resident
- 1 Police Information incident; court release conditions on accused person
- 1 Animal complaint call; resident complained of bear stuck in tree
- 1 Street Check call; police observed 2 suspicious males at community centre
- 1 Police assistance call; dispute with resident and MNR on property lines
- 1 Trespass to Property Act call; hunter(s) trespassing on property
- 1 Prevent Breach of Peace call; police called to arrange ex-spouse retrieving belongings from matrimonial home
- 1 Attempt or Threat of Suicide call; suicidal male transported to hospital via ambulance
- 1 Community Service call; police visit Whitefish Valley School for Lockdown Drill with students
- 1 Domestic Dispute call; complainant reporting ex-husband not returning children, no custody agreement



Lakehead Police Services Board Report

- 2 Motor Vehicle Collision calls; collision on Hwy. 588 and male issued 3 day licence suspension and 1 deer collision on Leeper Road
- 1 R.I.D.E. incident at Hwy. 595 and Turk Road; all driver's compliant

Personnel	Officers assigned:
	Platoon A – Cst. Greg Lathem Platoon B – Cst. Faith Ling Platoon C – Cst. Randy Kowal Platoon D – Cst. Mark Thompson

FORMAL COMPLAINTS

Public - 0 Internal - 0

OTHER REVENUE

Nothing to report.

POLICING SUBMISSIONS

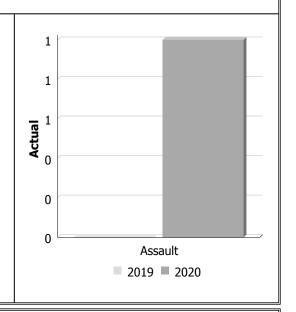
See monthly statistics attached.



Lakehead Police Services Board Report

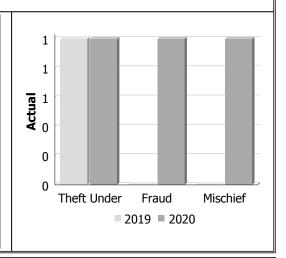
Police Services Board Report for Neebing Township Records Management System October to December - 2020

Violent Crime	Violent Crime										
Actual		Octobe Decem		Year to Date - December							
	2019 2020 % Change			2019	2020	% Change					
Murder	0	0		0	0						
Other Offences Causing Death	0	0		0	0						
Attempted Murder	0	0		0	0						
Sexual Assault	0	0		0	0						
Assault	0	1		1	2	100.0%					
Abduction	0	0		0	0						
Robbery	0	0		0	0						
Other Crimes Against a Person	0	0		1	1	0.0%					
Total	0	1		2	3	50.0%					



Property Crime

Actual	Octol	per to I	December	Year to Date - December			
	2019	2020	% Change	2019	2020	% Change	
Arson	0	0	-	0	0		
Break & Enter	0	0	-	0	0		
Theft Over	0	0	-	2	0	-100.0%	
Theft Under	1	1	0.0%	1	2	100.0%	
Have Stolen Goods	0	0	-	0	0		
Fraud	0	1	-	1	2	100.0%	
Mischief	0	1		0	2		
Total	1	3	200.0%	4	6	50.0%	



Drug Crime

Actual	October to December			Year to Date - December			
	2019	2020	% Change	2019	2020	% Change	
Possession	0	0		0	0		
Trafficking	0	0		0	0		
Importation and Production	0	0		0	0		
Total	0	0		0	0		



Detachment: 2M - THUNDER BAY **Location code(s):** 2M00 - THUNDER BAY **Area code(s):** 2037 - Neebing

Data source date: 2021/01/09

Report Generated by: Smith, Erika

Police Services Board Report for Neebing Township Records Management System October to December - 2020

Clearance Rate	Clearance Rate													
Clearance Rate	October to December			Year to	Year to Date - December									
	2019	2020	Difference	2019	2020	Difference	80%							
Violent Crime		100.0%		50.0%	100.0%	50.0%	60% 40%							
Property Crime	0.0%	33.3%	33.3%	25.0%	33.3%	8.3%	20%							
Drug Crime							0% '	Viole		Property Cri	Total (Viole			
Total (Violent, Property & Drug)	0.0%	50.0%	50.0%	33.3%	60.0%	26.7%	Crim Cri (Viole = 2019 = 2020				•			

Criminal Record and	Criminal Record and Vulnerable Sector Screening Checks													
Actual	October to December		Year to Date - December				Criminal Record							
	2019	2020	% Change	2019	2020	% Change		Vulnerable Secto			,			
Criminal Record Checks	0	1		0	2				0	4	8	12		
Vulnerable Sector Screening Checks	0	10		0	24					2019	= 2020			

Data contained within this report is dynamic in nature and numbers will change over time as the Ontario Provincial Police continue to investigate and solve crime.

Data Utilized

- Major Crimes
- Niche RMS All Offence Level Business Intelligence Cube

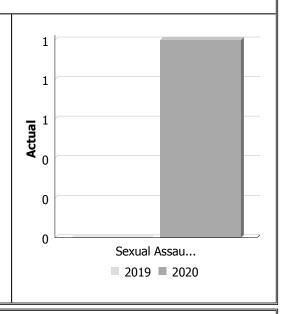
Detachment: 2M - THUNDER BAY **Location code(s):** 2M00 - THUNDER BAY **Area code(s):** 2037 - Neebing

Data source date: Report Generated by: 2021/01/09 Smith, Erika

Police Services Board Report for O'Connor Township Records Management System

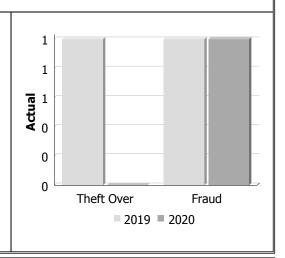
itccoi as i	···uiiug		9	, 30011
October	to Dec	ember	-	2020

Violent Crime							
Actual	1	Octobe Decem		Year to Date - December			
	2019	2020	% Change	2019	2020	% Change	
Murder	0	0		0	0		
Other Offences Causing Death	0	0		0	0		
Attempted Murder	0	0		0	0		
Sexual Assault	0	1		1	2	100.0%	
Assault	0	0		1	1	0.0%	
Abduction	0	0		0	0		
Robbery	0	0		0	0		
Other Crimes Against a Person	0	0		0	4		
Total	0	1		2	7	250.0%	




Property Crime

Actual	Octob	er to [December	Year to Date - December			
	2019	2020	% Change	2019	2020	% Change	
Arson	0	0		0	0		
Break & Enter	0	0		0	1		
Theft Over	1	0	-100.0%	1	0	-100.0%	
Theft Under	0	0		0	0		
Have Stolen Goods	0	0		0	0		
Fraud	1	1	0.0%	1	2	100.0%	
Mischief	0	0		0	1		
Total	2	1	-50.0%	2	4	100.0%	



Drug Crime

Actual	October to December			Year to Date - December			
	2019	2020	% Change	2019	2020	% Change	
Possession	0	0		0	0		
Trafficking	0	0		0	0		
Importation and Production	0	0		0	0		
Total	0	0		0	0		



Detachment: 2M - THUNDER BAY Location code(s): 2M00 - THUNDER BAY Area code(s): 2039 - O'Connor

Data source date: 2021/01/09

Report Generated by: Smith, Erika

Police Services Board Report for O'Connor Township Records Management System October to December - 2020

Clearance Rate									
Clearance Rate	October to December			Year to	Year to Date - December				
	2019	2020	Difference	2019	2020	Difference	80%		
Violent Crime		100.0%		50.0%	85.7%	35.7%	60%		
Property Crime	0.0%	0.0%	0.0%	0.0%	25.0%	25.0%	40%		
Drug Crime							0%	Violent Crim	Total (Viole
Total (Violent, Property & Drug)	0.0%	66.7%	66.7%	25.0%	66.7%	41.7%			= 2020

Criminal Record and	Criminal Record and Vulnerable Sector Screening Checks												
Actual	October to December		Year to Date - December				Vulnerable						
	2019	2020	% Change	2019	2020	% Change		Secto					
Criminal Record Checks	0	0		0	3				0	1	2	2	
Vulnerable Sector Screening Checks	0	2		0	6					-2019	=2020		

Data contained within this report is dynamic in nature and numbers will change over time as the Ontario Provincial Police continue to investigate and solve crime.

Data Utilized

- Major Crimes
- Niche RMS All Offence Level Business Intelligence Cube

Detachment: 2M - THUNDER BAY **Location code(s):** 2M00 - THUNDER BAY **Area code(s):** 2039 - O'Connor

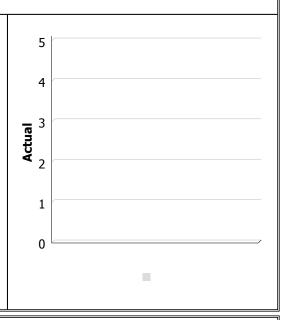
Data source date:
2021/01/09

Report Generated by:
Smith, Erika

Police Services Board Report for Conmee Township Records Management System October to December - 2020

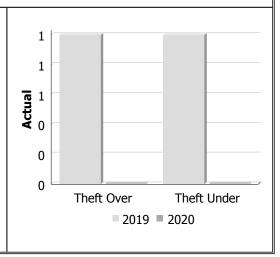
Violent Crime

Actual		Octobe Decem		l .	ear to I Decem	
	2019	2020	% Change	2019	2020	% Change
Murder	0	0		0	0	
Other Offences Causing Death	0	0		0	0	
Attempted Murder	0	0		0	0	
Sexual Assault	0	0	-	1	0	-100.0%
Assault	0	0	-	2	3	50.0%
Abduction	0	0		0	0	
Robbery	0	0	1	0	0	
Other Crimes Against a Person	0	0	-	1	0	-100.0%
Total	0	0		4	3	-25.0%



Property Crime

Actual	Octo	ber to	December	1	ear to I Decem	
	2019	2020	% Change	2019	2020	% Change
Arson	0	0		0	0	
Break & Enter	0	0		0	0	
Theft Over	1	0	-100.0%	2	0	-100.0%
Theft Under	1	0	-100.0%	2	2	0.0%
Have Stolen Goods	0	0		0	0	
Fraud	0	0		0	2	
Mischief	0	0		0	1	
Total	2	0	-100.0%	4	5	25.0%



Drug Crime

Actual		Octobe Decem			ear to I Decem	
	2019	2020	% Change	2019	2020	% Change
Possession	0	0		0	0	
Trafficking	0	0		0	0	
Importation and Production	0	0		0	0	
Total	0	0		0	0	



Detachment: 2M - THUNDER BAY **Location code(s):** 2M00 - THUNDER BAY

Area code(s): 2029 - Conmee

Data source date: 2021/01/09

Report Generated by: Smith, Erika

Report Generated on: 11-Jan-21 10:52:05 AM PP-CSC-Operational Planning-4300

Police Services Board Report for Conmee Township Records Management System October to December - 2020

Clearance Rate								
Clearance Rate	Octob	per to [December	Year to	o Date - D	ecember	500%	
	2019	2020	Difference	2019	2020	Difference	400%	
Violent Crime				75.0%	100.0%	25.0%	300%	
Property Crime	0.0%			25.0%	0.0%	-25.0%	200%	
Drug Crime							0%	
Total (Violent, Property & Drug)	0.0%			50.0%	37.5%	-12.5%		

Criminal Record and Vulnerable Sector Screening Checks													
Actual		Octobe Decem			ear to I Decem			Vulnerable					
	2019	2020	% Change	2019	2020	% Change		Secto					
Criminal Record Checks	0	0		0	3				0	2	4	6	
Vulnerable Sector Screening Checks	0	6		0	9					2019	2020		

Data contained within this report is dynamic in nature and numbers will change over time as the Ontario Provincial Police continue to investigate and solve crime.

Data Utilized

- Major Crimes
- Niche RMS All Offence Level Business Intelligence Cube

Detachment: 2M - THUNDER BAY **Location code(s):** 2M00 - THUNDER BAY

Area code(s): 2029 - Conmee

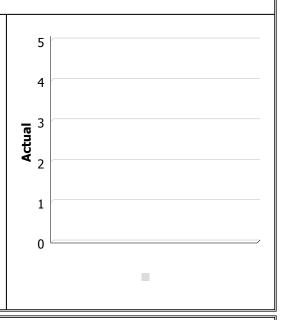
Data source date: 2021/01/09

Report Generated by: Smith, Erika

Police Services Board Report for Gilles Township Records Management System October to December - 2020

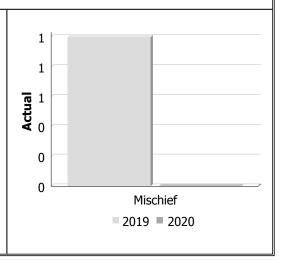
Violent Crime

Violent Crime						
Actual		Octobe Decem		Y	ear to Decer	Date - nber
	2019	2020	% Change	2019	2020	% Change
Murder	0	0		0	0	
Other Offences Causing Death	0	0		0	0	
Attempted Murder	0	0		0	0	
Sexual Assault	0	0		0	0	
Assault	0	0		0	0	
Abduction	0	0		0	0	
Robbery	0	0		0	0	
Other Crimes Against a Person	0	0		1	0	-100.0%
Total	0	0		1	0	-100.0%



Property Crime

Actual	Octo	ber to	December	1	ear to I Decem	
	2019	2020	% Change	2019	2020	% Change
Arson	0	0		0	0	
Break & Enter	0	0		0	1	
Theft Over	0	0		1	0	-100.0%
Theft Under	0	0		0	1	
Have Stolen Goods	0	0		0	0	
Fraud	0	0		1	1	0.0%
Mischief	1	0	-100.0%	1	2	100.0%
Total	1	0	-100.0%	3	5	66.7%



Drug Crime

Actual		Octobe Decem			ear to [Decem	
	2019 2020 % 2019 2020 Change					% Change
Possession	0	0		0	0	
Trafficking	0	0		0	0	
Importation and Production	0	0		0	0	
Total	0	0		0	0	



Detachment: 2M - THUNDER BAY **Location code(s):** 2M00 - THUNDER BAY

Area code(s): 2032 - Gillies

Data source date: 2021/01/09

Report Generated by: Smith, Erika

Report Generated on: 11-Jan-21 10:53:27 AM PP-CSC-Operational Planning-4300

Police Services Board Report for Gilles Township Records Management System October to December - 2020

Clearance Rate									
Clearance Rate	Octob	per to [December	Year to	o Date - D	December	500%	 	
	2019	2020	Difference	2019	2020	Difference	400%		
Violent Crime				100.0%			300%		
Property Crime	0.0%			0.0%	20.0%	20.0%	100%		
Drug Crime							0%		
Total (Violent, Property & Drug)	0.0%			25.0%	20.0%	-5.0%			

Criminal Record and	Vuln	erabl	e Secto	S									
Actual	Actual Octob Dece				Year to Date - December			Criminal					
	2019	2020	% Change	2019	2020	% Change		Record 					
Criminal Record Checks	0	1		0	2			(0	0		1	1
Vulnerable Sector Screening Checks	0	0		0	2					-201	9 = 2020	0	

Data contained within this report is dynamic in nature and numbers will change over time as the Ontario Provincial Police continue to investigate and solve crime.

Data Utilized

- Major Crimes
- Niche RMS All Offence Level Business Intelligence Cube

Detachment: 2M - THUNDER BAY **Location code(s):** 2M00 - THUNDER BAY

Area code(s): 2032 - Gillies

Data source date: 2021/01/09

Report Generated by: Smith, Erika



Conmee, Gillies, Mun of Neebing (+Pearson/Scoble), O'Connor October to December - 2020

Dilling Catago				2020				2019	
Billing Categorie (Billing categorie traditional crime	es below do not match	October to December	Year to Date	Time Standard	Year To Date Weighted Hours	October to December	Year to Date	Time Standard	Year To Date Weighted Hours
Violent	Sexual Assault	0	0		0.0	0	1	16.0	16.0
Criminal Code	Sexual Interference	1	1	16.0	16.0	0	0		0.0
	Sexual Exploitation	0	1	16.0	16.0	0	0		0.0
	Assault With Weapon or Causing Bodily Harm-Level 2	0	1	16.0	16.0	0	0		0.0
	Assault-Level 1	0	3	16.0	48.0	0	4	16.0	64.0
	Discharge Firearm with Intent	0	1	16.0	16.0	0	0		0.0
	Criminal Harassment	1	1	16.0	16.0	0	0		0.0
	Utter Threats to Person	1	7	16.0	112.0	0	3	16.0	48.0
	Total	3	15	16.0	240.0	0	8	16.0	128.0
Property Crime Violations	Break & Enter	0	2	6.5	13.0	0	0		0.0
Violations	Theft Over - Other Theft	0	0		0.0	1	1	6.5	6.5
	Theft of Motor Vehicle	0	0		0.0	0	2	6.5	13.0
	Theft of - Automobile	0	0		0.0	0	2	6.5	13.0
	Theft of - All Terrain Vehicles	0	0		0.0	1	1	6.5	6.5
	Theft Under -master code	0	2	6.5	13.0	0	0		0.0
	Theft under - Trailers	0	0		0.0	0	1	6.5	6.5
	Theft under - Other Theft	1	2	6.5	13.0	0	0		0.0
	Theft FROM Motor Vehicle Under \$5,000	0	1	6.5	6.5	0	0		0.0
	Fraud - Steal/Forge/Poss./ Use Credit Card	0	1	6.5	6.5	0	0		0.0
	Fraud - False Pretence < = \$5,000	1	1	6.5	6.5	0	1	6.5	6.5
	Fraud -Money/ property/security > \$5,000	0	1	6.5	6.5	0	0		0.0
	Fraud -Money/ property/security <= \$5,000	0	1	6.5	6.5	0	1	6.5	6.5
	Fraud - Other	1	3	6.5	19.5	0	0		0.0
	Identity Fraud	0	0		0.0	1	1	6.5	6.5
	Mischief - master code	1	6	6.5	39.0	1	1	6.5	6.5
	Interfere with lawful use, enjoyment of property	0	1	6.5	6.5	0	0		0.0
	Property Damage	0	1	6.5	6.5	0	4	6.5	26.0



Conmee, Gillies, Mun of Neebing (+Pearson/Scoble), O'Connor October to December - 2020

				0000				0040		
Billing Categories (Billing categories below do not match traditional crime groupings)				2020		2019				
		October to December	Year to Date	Time Standard	Year To Date Weighted Hours	October to December	Year to Date	Time Standard	Year To Date Weighted Hours	
Property Crime Violations	Total	4	22	6.5	143.0	4	15	6.5	97.5	
Other Criminal Code Violations (Excluding traffic)	Offensive Weapons- Explosives	0	0		0.0	0	1	7.8	7.8	
	Offensive Weapons- Other Offensive Weapons	0	1	7.8	7.8	0	0		0.0	
	Bail Violations - Fail To Comply	1	2	7.8	15.6	2	6	7.8	46.8	
	Disturb the Peace	0	0		0.0	0	2	7.8	15.6	
	Breach of Probation	0	2	7.8	15.6	0	0		0.0	
	Utter Threats to damage property	0	0		0.0	0	1	7.8	7.8	
	Animals - Cruelty	0	1	7.8	7.8	0	0		0.0	
	Total	1	6	7.8	46.8	2	10	7.8	78.0	
Statutes & Acts	Youth Criminal Justice Act (YCJA)	0	0		0.0	0	1	3.4	3.4	
	Landlord/Tenant	0	1	3.4	3.4	0	1	3.4	3.4	
	Mental Health Act	0	3	3.4	10.2	0	1	3.4	3.4	
	Mental Health Act - Attempt Suicide	2	4	3.4	13.6	0	0		0.0	
	Mental Health Act û Threat of Suicide	0	1	3.4	3.4	0	3	3.4	10.2	
	Mental Health Act - Voluntary Transport	0	0		0.0	0	1	3.4	3.4	
	Mental Health Act - Placed on Form	0	3	3.4	10.2	0	1	3.4	3.4	
	Custody Dispute	0	0		0.0	0	1	3.4	3.4	
	Trespass To Property Act	4	6	3.4	20.4	1	8	3.4	27.2	
	Family Law Act - Order for possession of matrimonial home	0	0		0.0	0	1	3.4	3.4	
	Family Law Act - Custody/Access order	0	0		0.0	1	1	3.4	3.4	
	Family Law Act - Other	0	0		0.0	0	1	3.4	3.4	
	Total	6	18	3.4	61.2	2	20	3.4	68.0	
Operational	Animal - Bear Complaint	2	9	3.6	32.4	0	1	3.6	3.6	
	Animal Bite	0	0		0.0	0	1	3.6	3.6	
	Animal Stray	0	4	3.6	14.4	1	2	3.6	7.2	
	Animal Injured	2	5	3.6	18.0	0	1	3.6	3.6	
	Animal - Other	0	3	3.6	10.8	0	3	3.6	10.8	



Conmee, Gillies, Mun of Neebing (+Pearson/Scoble), O'Connor October to December - 2020

Billing Categories (Billing categories below do not match traditional crime groupings)				2020		2019				
		October to December	Year to Date	Time Standard	Year To Date Weighted Hours	October to December	Year to Date	Time Standard	Year To Date Weighted Hours	
Operational	Animal - Dog Owners Liability Act	0	0		0.0	0	3	3.6	10.8	
	Alarm -Others	0	0		0.0	0	2	3.6	7.2	
	Domestic Disturbance	1	10	3.6	36.0	7	23	3.6	82.8	
	Suspicious Person	0	4	3.6	14.4	1	6	3.6	21.6	
	Phone -Nuisance - No Charges Laid	1	1	3.6	3.6	1	1	3.6	3.6	
	Text- related Incident (Texting)	0	0		0.0	0	1	3.6	3.6	
	Fire - Building	1	3	3.6	10.8	0	2	3.6	7.2	
	Fire - Vehicle	0	1	3.6	3.6	1	1	3.6	3.6	
	Fire - Other	0	1	3.6	3.6	0	0		0.0	
	Insecure Condition - Vehicle	0	0		0.0	0	1	3.6	3.6	
	Missing Person under 12	0	0		0.0	0	1	3.6	3.6	
	Missing Person 12 & older	0	0		0.0	0	2	3.6	7.2	
	Missing Person Located 12 & older	1	1	3.6	3.6	1	1	3.6	3.6	
	Noise Complaint - Master code	2	3	3.6	10.8	1	2	3.6	7.2	
	Noise Complaint - Residence	1	1	3.6	3.6	0	1	3.6	3.6	
	Noise Complaint - Others	0	2	3.6	7.2	0	0		0.0	
	Found-Sporting Goods, Hobby Equip.	0	1	3.6	3.6	0	0		0.0	
	Found-Others	0	0		0.0	0	1	3.6	3.6	
	Lost Property -Master code	1	2	3.6	7.2	0	0		0.0	
	Lost License Plate	0	0		0.0	0	1	3.6	3.6	
	Lost-Personal Accessories	0	1	3.6	3.6	0	0		0.0	
	Lost-Others	0	0		0.0	0	1	3.6	3.6	
	Sudden Death - Suicide	0	0		0.0	0	1	3.6	3.6	
	Sudden Death - Natural Causes	0	2	3.6	7.2	2	5	3.6	18.0	
	Sudden Death - Others	0	1	3.6	3.6	1	1	3.6	3.6	
	Suspicious Vehicle	1	7	3.6	25.2	0	3	3.6	10.8	
	Trouble with Youth	0	2	3.6	7.2	0	2	3.6	7.2	
	Medical Assistance - Other	0	0		0.0	1	1	3.6	3.6	



Conmee, Gillies, Mun of Neebing (+Pearson/Scoble), O'Connor October to December - 2020

Billing Categories (Billing categories below do not match traditional crime groupings)		2020				2019				
		October to December	Year to Date	Time Standard	Year To Date Weighted Hours	October to December	Year to Date	Time Standard	Year To Date Weighted Hours	
Operational	Vehicle Recovered - Automobile	0	1	3.6	3.6	0	1	3.6	3.6	
	Unwanted Persons	0	2	3.6	7.2	0	1	3.6	3.6	
	Neighbour Dispute	1	13	3.6	46.8	4	10	3.6	36.0	
	Firearms (Discharge) By-Law	0	0		0.0	0	1	3.6	3.6	
	Assist Fire Department	0	1	3.6	3.6	0	2	3.6	7.2	
	Assist Public	5	21	3.6	75.6	4	16	3.6	57.6	
	Distressed/Overdue Motorist	0	1	3.6	3.6	1	1	3.6	3.6	
	Family Dispute	2	16	3.6	57.6	2	17	3.6	61.2	
	Total	21	119	3.6	428.4	28	120	3.6	432.0	
Operational2	False Alarm- Accidental Trip	0	0		0.0	0	3	1.3	3.9	
	False Alarm- Malfunction	0	0		0.0	0	2	1.3	2.6	
	False Holdup Alarm- Accidental Trip	0	2	1.3	2.6	1	2	1.3	2.6	
	False Alarm -Others	4	12	1.3	15.6	9	13	1.3	16.9	
	False Alarm - Cancelled	0	0		0.0	0	4	1.3	5.2	
	Keep the Peace	5	14	1.3	18.2	5	13	1.3	16.9	
	911 call / 911 hang up	0	6	1.3	7.8	1	16	1.3	20.8	
	911 hang up - Pocket Dial	0	0		0.0	3	6	1.3	7.8	
	911 call - Dropped Cell	2	7	1.3	9.1	10	20	1.3	26.0	
	Total	11	41	1.3	53.3	29	79	1.3	102.7	
Traffic	MVC - Personal Injury (MOTOR VEHICLE COLLISION)	0	1	3.4	3.4	2	2	3.4	6.8	
	MVC - Prop. Dam. Non Reportable	0	3	3.4	10.2	2	6	3.4	20.4	
	MVC - Prop. Dam. Reportable (MOTOR VEHICLE COLLISION)	8	17	3.4	57.8	3	12	3.4	40.8	
	MVC - Prop. Dam. Failed to Remain (MOTOR VEHICLE COLLISION)	0	1	3.4	3.4	0	2	3.4	6.8	
	Total	8	22	3.4	74.8	7	22	3.4	74.8	
Total		54	243		1,047.5	72	274		981.0	

Note to Detachment Commanders:

• The content of each report is to be shared by the Detachment Commander only with the municipality for which it was generated.

O.P.P.

Calls For Service (CFS) Billing Summary Report

Conmee, Gillies, Mun of Neebing (+Pearson/Scoble), O'Connor October to December - 2020

The municipality may treat this as a public document and distribute it as they wish.

- All data is sourced from the Niche RMS application. Included are 'reported' occurrences (actuals and unfounded occurrences) for 'billable' occurrences ONLY. Data is refreshed on a weekly basis.
- The Traffic category includes motor vehicle collision (MVC) occurrences entered into Niche (UCR code 8521). MVCs are NOT sourced from the eCRS application for this report.
- Only the primary violation is counted within an occurrence.
- Time standards displayed are for the 2017 billing period.

Note to Municipalities:

- Data contained within this report is dynamic in nature and numbers will change over time as the Ontario Provincial Police continues to investigate and solve crime.
- This report is NOT to be used for crime trend analysis as not all occurrences are included.
- Data groupings within this report do not match traditional crime groupings seen in other public reports such as the OPP Police Services Board reports or Statistics Canada reporting.